## **Hartford**

Total Sq. Ft. 3,507

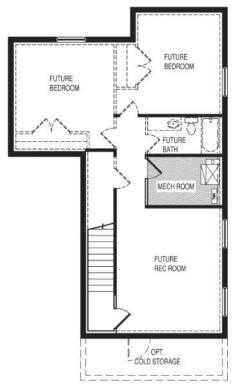
Finished Sq. Ft. 2,513

Bedrooms: 4/5

Bathrooms: 2.5/3.5

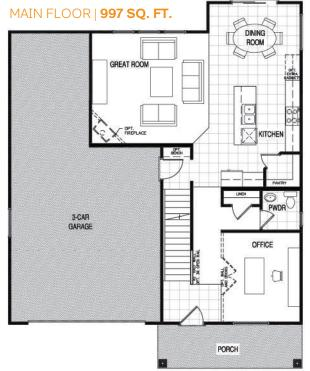


BASEMENT FLOOR | 994 SQ. FT.

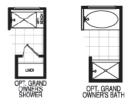


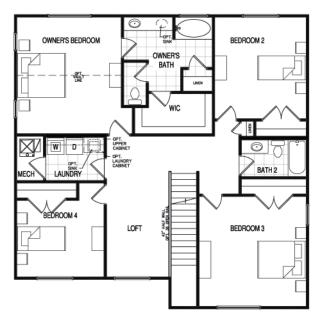
## Plan FEATURES

- Open Concept Kitchen and Dining
- 3 Bay Garage
- Large Corner Pantry
- Open Grand Entry









UPPER FLOOR | 1516 SQ. FT.



## Traditional



## Craftsman



Farmhouse





Tanna Cong

